The LOLA light by Gonzalz Haase embodies contemporary design, hand-crafted from quality materials like polished aluminum and mouth-blown glass. These versatile pieces can function as wall lighting or stand-alone tabletop lamps. Multiple pieces can be combined to create illuminated patterns.



FACTSHEET LOLA LIGHT

## ANALOG








LOLA CLUSTER

The LOLA light, part of Judith Haase's "spatial objects" series, is a fusion of architecture and furniture. Multiple units can be combined to create illuminated patterns, serving as architectural elements.



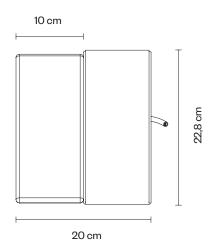
DISCLAIMER

Please keep in mind, that the LOLA lights are individually handblown by our skilled glassblowers. Therefore measurements of the body can vary.

## LOLA WALL LIGHT

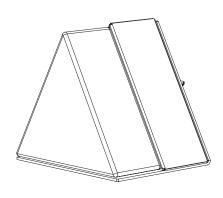
Cable lengths are individually adjustable. Available are: 2000/3000/5000/7000 mm

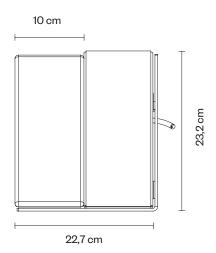




## LOLA FLOOR LIGHT

Cable lengths are individually adjustable. Available are: 2000/3000/5000/7000 mm





TECHNICAL SPECIFICATIONS

BODY







clear

smokey grey

pink



red

**ENCLOSURE** 



polished aluminium

DETAILS

AVAILABILITY	Production time of our lights can range from 6 – 8 weeks.
SHIPPING	We ship our products with FedEx or DHL. Shipping is insured. The price varies with the scope of delivery. Shipping costs will be charged to the buyer. If you have a particular carrier you prefer to work with, please let us know and we will schedule the delivery accordingly.
INDIVIDUAL REQUESTS	We can manufacture custom-made lights after consultation. We are happy to help you with your clients' individual requests and challenges.



## LIGHTING

Our fixtures are fitted with a passive cooled 17 W LED-module

LIGHT-SOURCE Bridgelux Vero
EFFICIENCY 111 lm/W
MAX. OUTPUT ~1500lm

COLOR TEMPERATURE 2700 K (optional: 5000 K)

COLOR RENDERING INDEX

DIMMING Smooth dimming operation (0)1 – 100%

>97 (typ.)

with Smart- or Touch-Dim-Version

**SYSTEMS** 

BASIC non-dimmable (pre-equipped with 0 – 10V interface)

ELV/TRIAC Dimming via leading-edge or trailing-edge dimmer \*

TOUCH Touch dimming

SMART Casambi, ZigBee, DALI

CONFIGURATIONS

	LOLA WALL		LOLA FLOOR LIGHT
BASIC (NON-DIMMABLE)			
ELV/TRIAC			
тоион			•
SMART — ZIGBEE			•
SMART — CASAMBI			•
SMART — DALI	$\bigcirc$		0
STANDARD CONFIGURATION	$\bigcirc$	CUSTOM SOLUTION MAY BE	AVAILABLE UPON REQUEST

EU: for 220/230 V and 50/60 Hz electricity supply e.g. Europe, Asia and Africa  $^{**}$  US version may be available upon request.

Canopies come with adjustable cables. (2000/3000/5000 mm standard / up to 7000 mm maximum)



Dimmer must be provided by customer. There may be compatibility problems between the dimmer and the LED driver. Ask us for the best compatible dimmer.

<sup>\*\*</sup> Lookup for your country or ask us